Assignment Inline Grading on Blackboard

Last Modified on 03/06/2025 3:13 pm HKT

Overview

Teachers can access Blackboard Grade Center to review and grade assignment attempts online. This article introduces how to:

- Access assignment attempts in Grade Center
- Annotate the assignment attempts
- Provide feedback to students

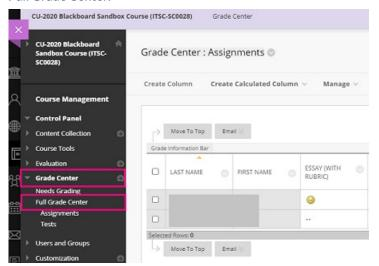
Steps

Ultra Course View

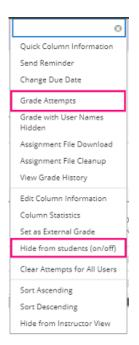
Please refer to Blackboard Help: Grade Assignments With Flexible Grading (https://help.blackboard.com/Learn/Instructor/Ultra/Assignments/FlexGradingAssignments)

Original Course View

1. Go to Grade Center > Full Grade Center.

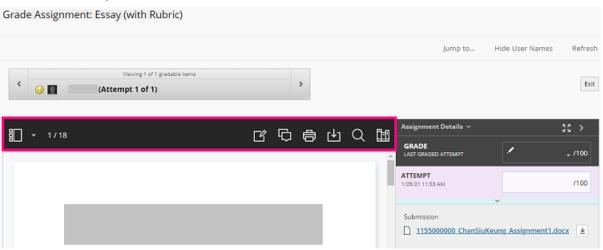


2. In the grade column, access "Grade Attempts". (Note: if you don't want to show the grades to students, before grading the attempts, please hide the column(s) from students(Blackboard Help: Grade Columns (https://help.blackboard.com/Learn/Instructor/Original/Grade/Grade_Columns), Can I control when students see their grades and feedback?), including the related calculated column, such as "Total".)

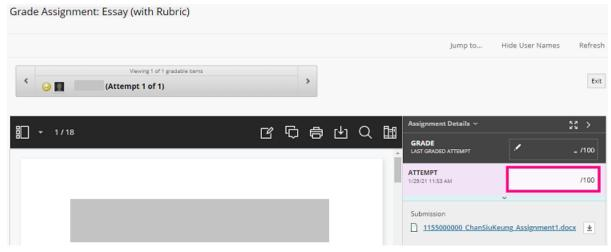


3. Optionally, use Bb Annotate

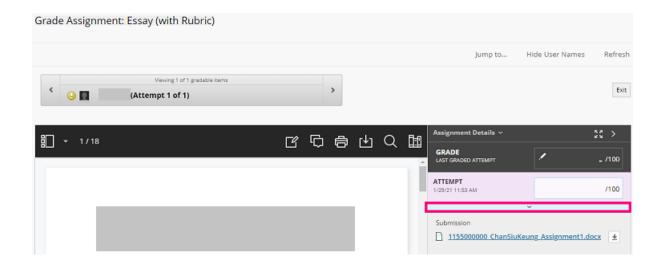
 $(https://help.blackboard.com/Learn/Instructor/Original/Assignments/Grade_Assignments/Assignment_Inline_Grading\#bb-annotate_OTP-4) \ to annotate \ the \ attempt.$



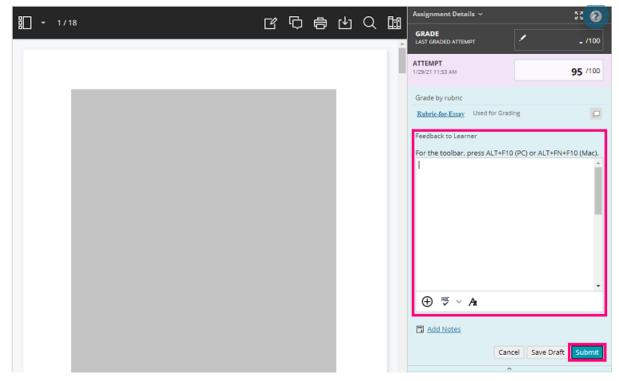
4. Input a numeric grade for the attempt.



5. Show grading panel.



6. Input "Feedback to Learner". Click "Submit".



Contact us: elearning@cuhk.edu.hk () / ITSC Service Desk (https://servicedesk.itsc.cuhk.edu.hk)